High Linearity Position Sensing Detector

Part Number: \$1-0066 Description: 1L5NT_CP2

The SiTek 1L5NT PSD functions according to the Lateral Effect Photodiode principle. It is an analogue device and therefore displays excellent position resolution. The resolution is determined by the system signal-to-noise ratio. The 1L5NT has a unique build in straylight elimination. A patented design which eliminates the decrease in speed and linearity due to straylight.

The 1L5NT is operated in the biased mode.

Typical applications include: distance and height measurements, alignment, position and motion measurements and vibration studies.

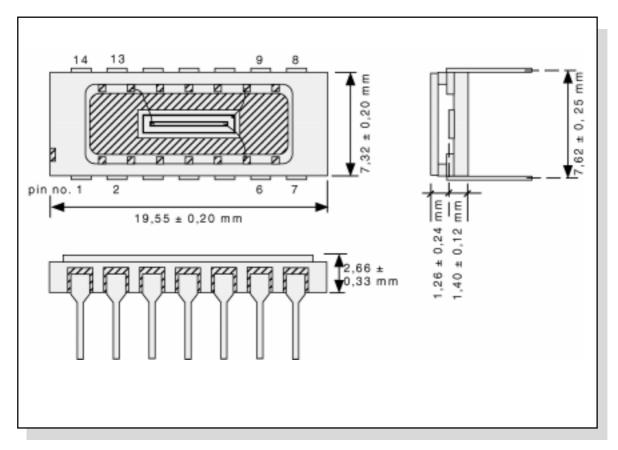


Parameter	Symbol	Min.	Тур.	Max.	Unit
Active area			5 x 0,25		mm^2
Position non-linearity			0,1	0,2	%(±)
Detector resistance	Rdet	160	200	300	kΩ
Leakage current (dark)	Id		4	20	n A
Noise current	Inoise		0,3	0,6	pA/√Hz
Responsivity	r		0,63		A/W
Capacitance	Cj		5	6	pF
Rise time (10-90%)	tr		250	400	ns
Bias voltage (reverse)	Vr	5	15	20	V
Thermal drift			20	100	ppm/°C
Maximum ratings					
Reverse voltage	VR-max			30	V
Operating temperature	Toper			70	°C
Storage temperature	Tstg			100	°C

Test conditions: Room temperature 23°C. Bias voltage 15 V. Light-source wavelength 940 nm.

Position non-linearity and thermal drift are valid within 80% of the detector length.

Package: 14-pin ceramic DIL-package, 19,6 x 7,3 mm², with protective window.



1L5NT_CP2

Pin configuration:	1	Bias	Note:	Outputs Y1, Y2 are interchangeable.
, and the second	6	Output Y1		The anodes Y1, Y2 must be
	13	Output Y2		at negative potential compared
	9	Stray-light area		to the cathode. The stray-light area should be
	2-5,7-8,	v o		connected to ground.
	10-12 & 14	N/C		

Application information:

The inherent resolution of a PSD is very good. It is proven to be better than one part in one million. The performance of a PSD based measurement system is thus limited by its mechanical, optical and electrical components.

To get the best performance you have to consider:

- Modulated light source. Modulation makes it possible to avoid influence of other light sources.
- Stable temperature.
- Mechanical stable system.
- High optical resolution.
- High resolution in division of the sum- and difference of the PSD signals.

Resolution, optical sensitivity and measurement speed are related to each other in the PSD measurement system and you have to make the proper choices and tradeoffs for your system. Further information as schematics of a recommended hook-up is obtainable from your local distributor or from SiTek Electro Optics AB.

SiTek PSD Position Measurement electronic boards:

For most position measurement applications the SiTek PM-kit offers a complete and easy-to use solution. It is a series of general purpose, high performance, low-noise electronic boards designed for SiTek PSD. You can easily build your own measurement system using our PM-kit. Further information is obtainable from your local distributor or from SiTek Electro Optics AB.

Information in this data sheet is believed to be reliable. However, no responsibility is assumed for possible inaccuracies or omissions. Specifications are subjected to change without notice.

High Linearity Position Sensing Detector

Part Number: \$1-0067 Description: 1L10NT_CP2

The SiTek 1L10NT PSD functions according to the Lateral Effect Photodiode principle. It is an analogue device and therefore displays excellent position resolution. The resolution is determined by the system signal-to-noise ratio. The 1L10NT has a unique build in straylight elimination. A patented design which eliminates the decrease in speed and linearity due to straylight.

The 1L10NT is operated in the biased mode.

Typical applications include: distance and height measurements alignment, position and motion measurements and vibration studies.

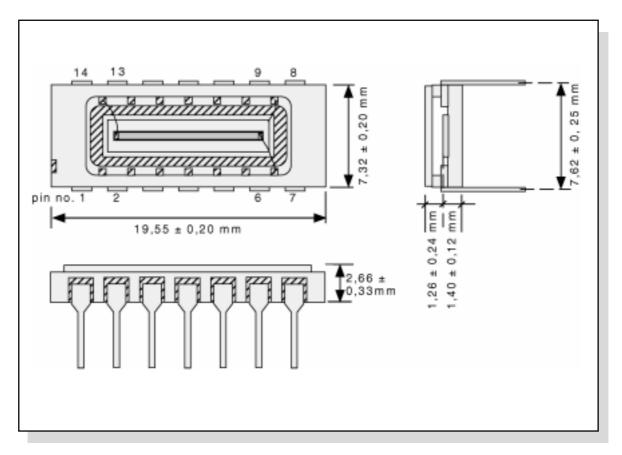


Parameter	Symbol	Min.	Тур.	Max.	Unit
Active area		10 x 0,5			mm^2
Position non-linearity			0,1	0,2	%(±)
Detector resistance	Rdet	160	200	300	kΩ
Leakage current (dark)	I_d		8	50	n A
Noise current	Inoise		0,3	0,6	pA/√Hz
Responsivity	r		0,63		A/W
Capacitance	Cj		15	20	pF
Rise time (10-90%)	tr		0,7	1,4	ns
Bias voltage (reverse)	$V_{\rm r}$	5	15	20	V
Thermal drift			20	100	ppm/°C
Maximum ratings					
Reverse voltage	VR-max			30	V
Operating temperature	Toper			70	°C
Storage temperature	Tstg			100	°C

Test conditions: Room temperature 23°C. Reverse voltage 15 V. Light-source wavelength 940 nm.

Position non-linearity and thermal drift are valid within 80% of the detector length.

Package: 14-pin ceramic DIL-package, 19,6 x 7,3 mm², with protective window.



1L10NT_CP2

Pin configuration:	1	Bias	Note:	Outputs Y1, Y2 are interchangeable.
	7	Output Y1		The anodes Y1, Y2 must be
	14	Output Y2		at negative potential compared
	8	Stray-light area		to the cathode. The stray-light area should be
	2-6 & 9-13	N/C		connected to ground.

Application information:

The inherent resolution of a PSD is very good. It is proven to be better than one part in one million. The performance of a PSD based measurement system is thus limited by its mechanical, optical and electrical components.

To get the best performance you have to consider:

- Modulated light source. Modulation makes it possible to avoid influence of other light sources.
- Stable temperature.
- Mechanical stable system.
- High optical resolution.
- High resolution in division of the sum- and difference of the PSD signals.

Resolution, optical sensitivity and measurement speed are related to each other in the PSD measurement system and you have to make the proper choices and tradeoffs for your system. Further information as schematics of a recommended hook-up is obtainable from your local distributor or from SiTek Electro Optics AB.

SiTek PSD Position Measurement electronic boards:

For most position measurement applications the SiTek PM-kit offers a complete and easy-to use solution. It is a series of general purpose, high performance, low-noise electronic boards designed for SiTek PSD. You can easily build your own measurement system using our PM-kit. Further information is obtainable from your local distributor or from SiTek Electro Optics AB.

Information in this data sheet is believed to be reliable. However, no responsibility is assumed for possible inaccuracies or omissions. Specifications are subjected to change without notice.

High Linearity Position Sensing Detector

Part Number: \$1-0090 Description: 1L5NT_CP1

The SiTek 1L5NT PSD functions according to the Lateral Effect Photodiode principle. It is an analogue device and therefore displays excellent position resolution. The resolution is determined by the system signal-to-noise ratio. The 1L5NT has a unique build in straylight elimination. A patented design which eliminates the decrease in speed and linearity due to straylight.

The 1L5NT is operated in the biased mode.

Typical applications include: distance and height measurements, alignment, position and motion measurements and vibration studies.

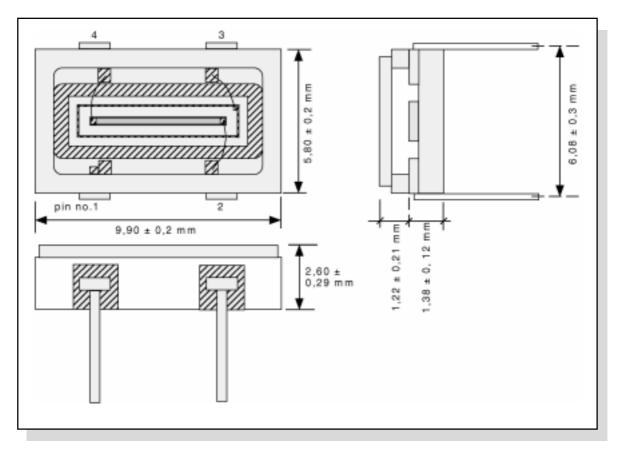


Parameter	Symbol	Min.	Тур.	Max.	Unit
Active area			5 x 0,25	mm²	
Position non-linearity			0,1	0,2	%(±)
Detector resistance	Rdet	160	200	300	kΩ
Leakage current (dark)	Id		4	20	nA
Noise current	Inoise		0,3	0,6	pA/\sqrt{Hz}
Responsivity	r		0,63		A/W
Capacitance	Cj		5	6	pF
Rise time (10-90%)	tr		250	400	ns
Bias voltage (reverse)	Vr	5	15	20	V
Thermal drift			20	100	ppm/°C
Maximum ratings					
Reverse voltage	VR-max			30	V
Operating temperature	Toper			70	°C
Storage temperature	Tstg			100	°C

Test conditions: Room temperature 23°C. Reverse voltage 15 V. Light-source wavelength 940 nm.

Position non-linearity and thermal drift are valid within 80% of the detector length.

Package: 4-pin ceramic DIL-package, 9,9 x 5,8 mm², with protective window.



1L5NT_CP1

Pin configuration: 1 Bias Note: Outputs Y1, Y2 are interchangeable.

2 Output Y1 The anodes Y1, Y2 must be 3 Stray-light area at negative potential compared

4 Output Y2 to the cathode. The stray-light area should be

connected to ground.

Application information:

The inherent resolution of a PSD is very good. It is proven to be better than one part in one million. The performance of a PSD based measurement system is thus limited by its mechanical, optical and electrical components.

To get the best performance you have to consider:

- Modulated light source. Modulation makes it possible to avoid influence of other light sources.
- Stable temperature.
- Mechanical stable system.
- High optical resolution.
- High resolution in division of the sum- and difference of the PSD signals.

Resolution, optical sensitivity and measurement speed are related to each other in the PSD measurement system and you have to make the proper choices and tradeoffs for your system. Further information as schematics of a recommended hook-up is obtainable from your local distributor or from SiTek Electro Optics AB.

SiTek PSD Position Measurement electronic boards:

For most position measurement applications the SiTek PM-kit offers a complete and easy-to use solution. It is a series of general purpose, high performance, low-noise electronic boards designed for SiTek PSD. You can easily build your own measurement system using our PM-kit. Further information is obtainable from your local distributor or from SiTek Electro Optics AB.

Information in this data sheet is believed to be reliable. However, no responsibility is assumed for possible inaccuracies or omissions. Specifications are subjected to change without notice.